



AND TOGETHER S, LAPHELLC MAKE TAKE NOS てア J SPACE ART

This is a resource created for and with families at Dulwich Picture Gallery.

A group of local families spent six Sundays together making art, getting messy and talking about the paintings in the gallery on our own terms.

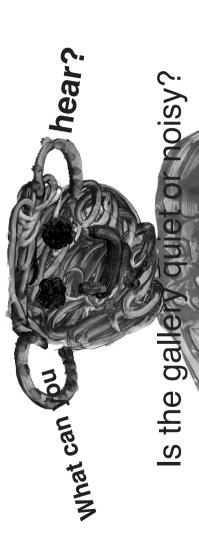
Why don't you join us?

Let's take over the gallery and use it!

Let's make an impression!

In this book you'll find lots of little quick tasks to do in the gallery and bigger tasks to do later at home. Help yourself to paper and pencils from the gallery's family trolley to do the little tasks with. Maybe try and make up your own tasks to do together too!

ling. L'is cah yor listening to the chture adrt start our ولاق t and 9+






Choose a painting and tell your group what you think of it with one sound







can you find the only painting made by a woman in the gallery ?



What is her name? Say it out loud when you find her painting! Then find another person who does not know about her and share your new discovery!"



CAN YOU FIND HER PAINTING?

Everybody can look at paintings and have an inion H's big! THIS IS EXCITING All the babies and women ave naked?! GREAT DETAILS I like the colours THIS WAS PAINTED A LONG TIME AGO There are no black prople

| , we think is going on here? What can you see? , we think is going on here? What can you see? | When do you like this guestings made for? You don't have to! | what do you see that makes you think that? | paintings? |
|--|--|--|---|
| What painting | S S S S S S S S | u see t | in these |
| Windraha Mark is going on here? Windra do we think is going on here? | ESTI Paintings main | utnat do yo | Is there anyone you can't see in these paintings? |
| nk is going might have | S S | were too | anyone y |
| to we thi | you thin tings wer | oyn | ls there |
| to the d | When do | these Point | |

YOU'VE COME UP WITH! WE DID OR ASK SOME YOU CAN ASK THE GAME QUESTIONS NEW ONES THAT TO LOOK AT - MOVE ON PAINTINGS 0

LET'S

NOW



Aviz

Can you see anybody who looks like you in the paintings?





"I need to be able to see myself.

I need to make paintings that feel like what it means to be me.We need to feel we

belong in those shared spaces."



Paintings with only one person in them are called portraits. We can make sure lots of different people are seen in galleries by inviting everyone to make and share portraits of themselves and their friends.



Big Task

Get a massive piece of paper, trace around yourself, or get someone else to do this. Start to paint! Think about the colour of your clothes, your skin, and your eyes!



small Task

Draw a picture of yourself on some paper from the family trolley. Ask someone to take a picture of it in the gallery, give it to somebody, or keep it to put up at home!



Quick Task

Using materials from the family trolley design your own group portrait of people you think are important enough to be in a painting. Who will be in it?



Big Task Make a shadow play about

an important story you think other people should know. To do this, cut figures out of dark paper, and find a bedsheet and a lamp to make your theatre screen.



A Shapes & Sie Manv camilies come







Big Task

Find costumes or swap clothes, dress up, and take a family photo. Think about how you can show your different personalities. Is there an item of clothing or prop that could show what your interests are? We've been looking at people a lot – you can also tell stories with paintings that do not have people in them.

A painting of nature is called a landscape. Landscapes can have trees, mountains, fields, forests, rivers and animals in them.

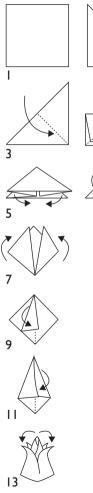
Find a landscape painting and think about these questions: Where do you think this place might be? If you were in this landscape what might you see, hear or smell? If you painted a picture of a special place, where would it be of?

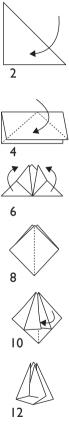




Help yourself to some paper from the family trolley and see if you can make a 3D landscape!

How many paintings of flowers can you find in the gallery? Choose your favourite one and have a go at making a flower inspired by it.







Big Task If it's not raining go outside and paint a landscape local to you. You can use a washing line to hang up all your paintings.





Task

Find something you can print with - for example, a coffee cup or a bit of wet soil. Press it on some paper to make a print. Make your own impression! Could you doodle on top of the shapes you've printed to turn them in to a landscape? You could draw a stump at the bottom of a coffee ring and turn it in to a tree!



NPAINT NUMBER PAPER MOVE SQUEEGEE SCREEN

Big Task

Find an adult who can make or buy you a printing screen. Put paper under the screen. Put a lot of paint on the deep side of the screen and squeegee it downward. This will create a very colourful print. Once it's dry, this could be the background Something to do at home :) for a landscape!"



We'd love to see you at the Dulwich Picture Gallery!

INTO OUR COLLECTION AND SPECIAL EXHIBITION THIS TICKET GETS YOU AND YOUR FAMILY FOR ONE FREE VISIT

Bring it to the front desk at the gallery any time you like





Special thanks to family workshop participants:

Semina

Kashif

Amara

Kiyaan

Kimberley

Sienna

Danielle

Michelle

Bobbi-Rae

Amarice

Auraya

Asunta

Amina

Latifah

Massa

This resource was designed by Sahra Hersi and Rosalie Schweiker.

This resource was written and edited by Rachel Prosser and Holly Power.

Printed at Rabbits Road Press 2019.

The creation of this resource was generously funded by Arts Council England.

DULWICH PICTURE GALLERY



Supported using public funding by ARTS COUNCIL ENGLAND